

#### **Chiltern Wood School Spring Progress Report 2019-20**

This report has been compiled using end of spring term data due to current covid-19 school closures. As a consequence the data has not been analysed in depth since it does not represent the whole year, and it is likely that there will be variations to the rates of progress seen within the report following assessments in the early part of the Autumn term 2020. That said, some key headlines from this report, focusing initially on all pupils but not Woodland or the 6<sup>th</sup> form:

- Results appear to be broadly very positive for this period. The percentage of pupils achieving or exceeding their target ranged from 79% in writing to 88% in social communication.
- 9% of pupils made almost no progress in their writing progress in Little Wings and Rainbow significantly contributed to this figure where setting appropriate targets for our lowest ability pupils has been a problem.
- Pupil Premium pupils narrowly outperformed non-pupil premium pupils in all areas except in physical development and SEMH all margins here are fairly small.
- There is no significant difference between the performance of males and females across any of the subjects
- Whilst there is little significant difference between pupils performance as far as ethnicity is concerned, the biggest difference is seen within areas of maths.
- The 6<sup>th</sup> form data is largely inconclusive students generally achieve well, but due to the small numbers of students, there are no clear trends
- Woodland pupils generally achieve very well.

## Contents

Whole School Spring Progress Review: By Subject	3
Whole School Spring Progress Review: By Department	5
Little Wings Spring Progress Review: By Subject	6
Little Wings Spring Progress Review: By Class	8
Class A Spring Progress Review	9
Class B Spring Progress Review	10
Class C Spring Progress Review	11
Class D Spring Progress Review	
Rainbow Spring Progress Review: By Subject	13
Rainbow Spring Progress Review: By Class	15
Class E Spring Progress Review	16
Class F Spring Progress Review	17
Class G Spring Progress Review	18
Class H Spring Progress Review	19
Coppice Spring Progress Review: By Subject	20
Coppice Spring Progress Review: By Class	22
Class I Spring Progress Review	23
Class J Spring Progress Review	24
Class K Spring Progress Review	
Class L Spring Progress Review	
Gemstones Spring Progress Review: By Subject	27
Gemstones Spring Progress Review: By Class	
Class M Spring Progress Review	31
Class N Spring Progress Review	32
Class O Spring Progress Review	33
Class P Spring Progress Review	34
Class Q Spring Progress Review	
Class R Spring Progress Review	
Treetops Spring Progress Review: By Subject	
Treetops Spring Progress Review: By Class	
Treetops Spring Progress Review: 6 <sup>th</sup> Form Curriculum	
Class S Spring Progress Review	
Class T Spring Progress Review	
Class U Spring Progress Review	
Class V Spring Progress Review	
Woodland Spring Progress Review: Overall	
Class W Spring Progress Review	
Class X Spring Progress Review	49
Class Y Spring Progress Review	
Class Z Spring Progress Review	
Class AA Spring Progress Review	
Pupil Premium vs Non Pupil Premium Spring Progress Review	
Male vs Female Spring Progress Review	
Ethnicity Spring Progress Review: Pakistani, White British, Other	59

# Whole School Spring Progress Review: By Subject (Excluding Woodland & 6<sup>th</sup> Form)

	Little Wings	Rainbow	Coppice	Gemstones	Treetops	TOTAL	Summary						
Social Communicatio n	23 2 1 0 0	20 2 2 0 0	24 6 3 3 1	48 8 5 4 0	12 2 1 1 0	127 20 12 8 0	76.05%	76.05%					4.79%
Reading	18 3 4 1 0	21 2 1 0 0	22 7 4 3 1	44 6 12 3 0	11 3 1 1 0	116 21 22 8 0	69.46% 12.57			12.57% 13		%	4.79%
Writing	14 3 5 4 0	17 1 1 5 0	27 1 6 2 1	47 5 10 3 0	13 2 0 1 0	118 12 22 15 0	70.66% 7.19%			13.	17%	8.9	98%
Number	15 5 5 1 0	19 1 2 2 0	24 8 2 2 1	36 11 14 4 0	11 4 1 0 0	105 29 24 9 0	62.87%	17	.37%		14.37%		5.39%
SSM	24 2 0 0 0	20 2 2 0 0	27 2 4 3 1	35 8 13 9 0	10 3 3 0 0	116 17 22 12 0	69.46%		10.18%		13.17%	7.	.19%
PD	22 2 2 0 0	22 1 1 0 0	25 4 5 2 1	51 5 5 4 0	6 6 2 2 0	126 18 15 8 0	75.45%	75.45%		10.78%	8.	98%	4.79%
PSED	22 2 1 1 0	19 3 2 0 0	25 6 3 2 1	37 10 11 7 0	4 4 7 1 0	107 25 24 11 0	64.07%	64.07%			4.37%	6	5.59%
SEMH	23 2 1 0 0	19 1 3 1 0	26 4 3 3 1	47 7 7 4 0	8 3 4 1 0	123 17 18 9 0	73.65%			10.18%	10.78	3%	5.39%

Notes	Key
-------	-----

- Woodland & 6<sup>th</sup> form classes do not assess the same curriculum areas as other departments, therefore cannot be included in the whole school summary.
- Total pupils: 167 (excluding 6th form, Woodland and 1 Coppice pupil)

Outstanding progress: Target exceeded
Expected progress: Target achieved
Less than expected progress: Target partially achieved

No progress: Concerning rate of progress

No Data

# Whole School Spring Progress Review: By Department (Excluding Woodland & 6<sup>th</sup> Form)

	Communication	Reading	Writing	Number	SSM	PD	PSED	SEMH	TOTAL	Summary						
Little Wings	23 2 1 0 0	18 3 4 1 0	14 3 5 4 0	15 5 5 1 0	24 2 0 0 0	22 2 2 0 0	22 2 1 1 0	23 2 1 0 0	161 21 19 7 0	77.40%	77.40%					3.37
Rainbow	20 2 2 0 0	21 2 1 0 0	17 1 1 5 0	19 1 2 2 0	20 2 2 0 0	22 1 1 0 0	19 3 2 0 0	19 1 3 1 0	157 13 14 8 0	81.77%	81.77%				7.29%	4.17
Coppice	24 6 3 3 1	22 7 4 3 1	27 1 6 2 1	24 8 2 2 1	27 2 4 3 1	25 4 5 2 1	25 6 3 2 1	26 4 3 3 1	200 38 30 20 0	69.44%		13.19%		10.42	2%	6.94%
Gemstones	48 8 5 4 0	44 6 12 3 0	47 5 10 3 0	36 11 14 4 0	35 8 13 9 0	51 5 5 4 0	37 10 11 7 0	47 7 7 4 0	345 60 77 38 0	66.35%		11.54%		14.81%		7.31%
Treetops	12 2 1 1 0	11 3 1 1 0	13 2 0 1 0	11 4 1 0 0		6 6 2 2 0	4 4 7 1 0	8 3 4 1 0	75 27 19 7 0	58.59% 21.09%				14.84	%	5.47%

Notes	Key
<ul> <li>Woodland &amp; 6<sup>th</sup> form classes do not assess the same curriculum areas as other departments, therefore cannot be included in the whole school summary.</li> <li>Total pupils: 167 (excluding 6<sup>th</sup> form, Woodland and 1 Coppice pupil)</li> </ul>	Outstanding progress: Target exceeded Expected progress: Target achieved Less than expected progress: Target partially achieved No progress: Concerning rate of progress No Data

## Little Wings Spring Progress Review: By Subject

	TOTAL	Summary							
Social Communication	23 2 1 0 0	88.46%							
Reading	18 3 4 1 0	69.23% 11.54% 1						3.85	
Writing	14 3 5 4 0	53.85%	11.54%	19.23%	<b>%</b>	15.		15.38%	
Number	15 5 5 1 0	57.69% 19.23% 19.23						3.85	
SSM	24 2 0 0 0	92.31%					7	.69%	
PD	22 2 2 0 0	84.62%						.69%	
PSED	22 2 1 1 0	84.62%						5 3.85 %	
SEMH	23 2 1 0 0	88.46%					7.69%	3.85	

Notes	Key
26 Pupils	Outstanding progress: Target exceeded Expected progress: Target achieved Less than expected progress: Target partially achieved No progress: Concerning rate of progress No Data

## Little Wings Spring Progress Review: By Class

	TOTAL	Summary										
Class A	35 10 3 0 0	72.92%		20.83%	6.25%							
Class B	48 2 4 2 0	85.71%		3.57 7.149	3.57							
Class C	33 9 11 3 0		6.07%	19.64%	5.36%							
Class D	45 0 1 2 0	93.75%			2. 08 %							

Notes	Key
26 Pupils	Outstanding progress: Target exceeded Expected progress: Target achieved Less than expected progress: Target partially achieved No progress: Concerning rate of progress No Data

## A Class Spring Progress Review

	А	В	С	D	E	F
Communication	Achieved	Outstanding	Outstanding	Outstanding	Outstanding	Outstanding
Reading	Outstanding	Outstanding	Partially Achieved	Achieved	Achieved	Outstanding
Writing	Achieved	Achieved	Outstanding	Outstanding	Outstanding	Outstanding
Number	Outstanding	Achieved	Outstanding	Outstanding	Partially Achieved	Partially Achieved
SSM	Outstanding	Outstanding	Outstanding	Outstanding	Outstanding	Achieved
PD	Outstanding	Outstanding	Outstanding	Outstanding	Outstanding	Achieved
PSED	Outstanding	Outstanding	Outstanding	Outstanding	Outstanding	Outstanding
SEMH	Outstanding	Outstanding	Achieved	Outstanding	Achieved	Outstanding

Notes	Key
6 Pupils	Outstanding progress: >110% of predicted progress Expected progress: 90-100% of predicted progress Less than expected progress: 40-90% of predicted progress Concerning progress: Less than 40% of predicted progress No Data

## **B Class Spring Progress Review**

	А	В	С	D	E	F	G
Communication	Outstanding	Outstanding	Outstanding	Outstanding	Outstanding	Outstanding	Outstanding
Reading	Outstanding	Outstanding	Outstanding	Outstanding	Outstanding	Outstanding	Outstanding
Writing	No Progress	Outstanding	Partially Achieved	Outstanding	No Progress	Outstanding	Partially Achieved
Number	Partially Achieved	Outstanding	Achieved	Outstanding	Outstanding	Outstanding	Achieved
SSM	Outstanding	Outstanding	Outstanding	Outstanding	Outstanding	Outstanding	Outstanding
PD	Outstanding	Outstanding	Outstanding	Outstanding	Outstanding	Outstanding	Outstanding
PSED	Outstanding	Outstanding	Outstanding	Outstanding	Outstanding	Outstanding	Outstanding
SEMH	Outstanding	Outstanding	Outstanding	Outstanding	Outstanding	Outstanding	Partially Achieved

Notes	Key
7 Pupils	Outstanding progress: >110% of predicted progress Expected progress: 90-100% of predicted progress Less than expected progress: 40-90% of predicted progress Concerning progress: Less than 40% of predicted progress No Data

## C Class Spring Progress Review

	Α	В	С	D	E	F	G
Communication	Outstanding	Outstanding	Outstanding	Partially Achieved	Outstanding	Outstanding	Achieved
Reading	Partially Achieved	Partially Achieved	Outstanding	No Progress	Achieved	Outstanding	Partially Achieved
Writing	Partially Achieved	Outstanding	Partially Achieved	( ) Uniteranging ( )		Outstanding	Achieved
Number	Achieved	Outstanding	Partially Achieved	No Progress	Outstanding	Achieved	Partially Achieved
SSM	Outstanding	Outstanding	Outstanding	Outstanding	Outstanding	Outstanding	Achieved
PD	Outstanding	Outstanding	Outstanding	Achieved	Outstanding	Partially Achieved	Partially Achieved
PSED	Partially Achieved	Achieved	Outstanding	No Progress	Outstanding	Outstanding	Achieved
SEMH	Outstanding	Outstanding	Outstanding	Outstanding	Outstanding	Outstanding	Outstanding

Notes	Key
7 Pupils	Outstanding progress: >110% of predicted progress Expected progress: 90-100% of predicted progress Less than expected progress: 40-90% of predicted progress Concerning progress: Less than 40% of predicted progress No Data

## D Class Spring Progress Review

	А	В	С	D	E	F
Communication	Outstanding	Outstanding	Outstanding	Outstanding	Outstanding	Outstanding
Reading	Outstanding	Outstanding	Outstanding	Outstanding	Outstanding	Outstanding
Writing	Outstanding	Partially Achieved	No Progress	Outstanding	Outstanding	No Progress
Number	Outstanding	Outstanding	Outstanding	Outstanding	Outstanding	Outstanding
SSM	Outstanding	Outstanding	Outstanding	Outstanding	Outstanding	Outstanding
PD	Outstanding	Outstanding	Outstanding	Outstanding	Outstanding	Outstanding
PSED	Outstanding	Outstanding	Outstanding	Outstanding	Outstanding	Outstanding
SEMH	Outstanding	Outstanding	Outstanding	Outstanding	Outstanding	Outstanding

Notes	Key
7 Pupils	Outstanding progress: >110% of predicted progress Expected progress: 90-100% of predicted progress Less than expected progress: 40-90% of predicted progress Concerning progress: Less than 40% of predicted progress No Data

#### Rainbow Spring Progress Review: By Subject

	TOTAL	Summary						
Social Communication	20 2 2 0 0	83.33%		8.33	3%	8.33	3%	
Reading	21 2 1 0 0	87.50%		8.33%		4.17 %		
Writing	17 1 1 5 0	70.83% 4.17 % 4.17 %					6	
Number	19 1 2 2 0	79.17%	4.17 %	8.33%		% 8.33%		
SSM	20 2 2 0 0	83.33%		8.33%		8.33	3%	
PD	22 1 1 0 0	91.67%				4.17 %	4.17	
PSED	19 3 2 0 0	79.17%	1	2.50%		8.33	3%	
SEMH	19 1 3 1 0	79.17%	4.17 %		12.50%		4.17	

Notes	Key
24 Pupils	Outstanding progress: Target exceeded Expected progress: Target achieved Less than expected progress: Target partially achieved No progress: Concerning rate of progress No Data

## Rainbow Spring Progress Review: By Class

	TOTAL	Summary				
Class E	34 4 6 4 0	70.83%	8.33%	12.50%		8.33%
Class F	44 3 1 0 0	91.67%				6.25% <mark>2.</mark> 08 %
Class G	43 1 0 4 0	89.58%			2. 08 %	8.33%
Class H	36 5 7 0 0	75%	10	1.42%	14	.58%

Notes	Key
24 Pupils	Outstanding progress: Target exceeded Expected progress: Target achieved Less than expected progress: Target partially achieved No progress: Concerning rate of progress No Data

## **E Class Spring Progress Review**

	А	В	С	D	E	F
Communication	Outstanding	Achieved	Outstanding	Partially Achieved	Outstanding	Outstanding
Reading	Outstanding	Outstanding	Outstanding	Outstanding	Outstanding	Outstanding
Writing	Outstanding	Outstanding	No Progress	No Progress	Outstanding	No Progress
Number	Outstanding	Outstanding	Outstanding	Partially Achieved	Outstanding	Outstanding
SSM	Outstanding	Outstanding	Partially Achieved	Achieved	Outstanding	Outstanding
PD	Outstanding	Outstanding	Outstanding	Outstanding Outstanding		Outstanding
PSED	Outstanding	Partially Achieved	Outstanding	Achieved	Outstanding	Partially Achieved
SEMH	Outstanding	Outstanding	Outstanding	Partially Achieved	No Progress	Achieved

Notes	Кеу
• 6 Pupils •	Outstanding progress: >110% of predicted progress Expected progress: 90-100% of predicted progress Less than expected progress: 40-90% of predicted progress Concerning progress: Less than 40% of predicted progress No Data

## F Class Spring Progress Review

	А	В	С	D	E	F
Communication	Outstanding	Outstanding	Outstanding	Achieved	Outstanding	Partially Achieved
Reading	Achieved	Outstanding	Outstanding	Outstanding	Outstanding	Outstanding
Writing	Outstanding	Outstanding	Outstanding	Outstanding Outstanding Outstanding		Outstanding
Number	Outstanding	Outstanding	Outstanding	Outstanding	Outstanding	Outstanding
SSM	Outstanding	Outstanding	Outstanding	Outstanding	Outstanding	Outstanding
PD	Outstanding	Outstanding	Outstanding	Outstanding	Outstanding	Outstanding
PSED	Outstanding	Outstanding	Outstanding	Achieved	Outstanding	Outstanding
SEMH	Outstanding	Outstanding	Outstanding	Outstanding	Outstanding	Outstanding

Notes	Key
6 Pupils	Outstanding progress: >110% of predicted progress Expected progress: 90-100% of predicted progress Less than expected progress: 40-90% of predicted progress Concerning progress: Less than 40% of predicted progress No Data

## **G Class Spring Progress Review**

	Α	В	С	D	E	F	
Communication	Outstanding	Outstanding	Outstanding	Outstanding	Outstanding	Outstanding	
Reading	Outstanding	Outstanding	standing Outstanding		Outstanding	Outstanding	
Writing	Outstanding	Outstanding	Outstanding No Progress		Outstanding	No Progress	
Number	No Progress	Outstanding	Outstanding	No Progress	Outstanding	Outstanding	
SSM	Outstanding	Outstanding	Outstanding	Outstanding	Outstanding	Achieved	
PD	Outstanding	Outstanding	Outstanding	Outstanding	Outstanding	Outstanding	
PSED	Outstanding	Outstanding	Outstanding	Outstanding	Outstanding	Outstanding	
SEMH	Outstanding	Outstanding	Outstanding	Outstanding	Outstanding	Outstanding	

Notes	Key
6 Pupils	Outstanding progress: >110% of predicted progress Expected progress: 90-100% of predicted progress Less than expected progress: 40-90% of predicted progress Concerning progress: Less than 40% of predicted progress No Data

## **H Class Spring Progress Review**

	А	В	С	D	E	F	
Communication	Outstanding	Outstanding	Outstanding	Outstanding	Outstanding	Outstanding	
Reading	Outstanding	Outstanding	Partially Achieved	Outstanding	Achieved	Outstanding	
Writing	Outstanding	tanding Outstanding Outstanding Ou		Outstanding	Partially Achieved	Achieved	
Number	Outstanding	Outstanding Outstanding Achieved		Partially Achieved	Outstanding	Outstanding	
SSM	Partially Achieved	Outstanding	Outstanding	Outstanding	Outstanding	Outstanding	
PD	Outstanding	Outstanding	Outstanding	Partially Achieved	Outstanding	Achieved	
PSED	Outstanding	Outstanding	Outstanding	Achieved	Outstanding	Outstanding	
SEMH	Outstanding	Outstanding	Outstanding	Partially Achieved	Partially Achieved	Outstanding	

Notes	Key
6 Pupils	Outstanding progress: >110% of predicted progress Expected progress: 90-100% of predicted progress Less than expected progress: 40-90% of predicted progress Concerning progress: Less than 40% of predicted progress No Data

## Coppice Spring Progress Review: By Subject

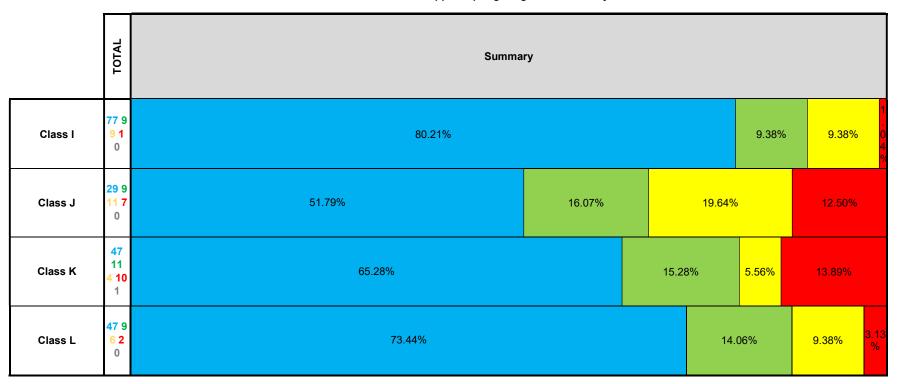
	TOTAL	Summary				
Social Communication	24 6 3 3 1	66.67%	16	3.67%	8.33%	8.33%
Reading	22 7 4 3 1	61.11%	19.44%		11.11%	8.33%
Writing	27 1 6 2 1	75%		2 7 8 %		5.56%
Number	24 8 2 2 1	66.67%		22.22%		5.56% 5.56%
SSM	27 2 4 3 1	75%		5.56%	11.11%	8.33%
PD	25 4 5 2 1	69.44%	1	11.11%		% 5.56%
PSED	25 6 3 2 1	69.44%		16.67%	8	5.56%
SEMH	26 4 3 3 1	72.22%		11.11%	8.33%	8.33%

Notes Key	
-----------	--

- 37 PupilsNo data for 1 pupil

Outstanding progress: Target exceeded
Expected progress: Target achieved
Less than expected progress: Target partially achieved
No progress: Concerning rate of progress
No Data

## Coppice Spring Progress Review: By Class



Notes	Кеу
<ul> <li>37 Pupils</li> <li>No data for 1 pupil</li> </ul>	Outstanding progress: Target exceeded Expected progress: Target achieved Less than expected progress: Target partially achieved No progress: Concerning rate of progress No Data

## I Class Spring Progress Review

	Α	В	С	D	E	F	G	н	I	J	К	L
Communication	Outstanding	Achieved	Outstanding	Partially Achieved	Outstanding	Partially Achieved	Outstanding	Achieved	Outstanding	Outstanding	Outstanding	Outstanding
Reading	Outstanding	Outstanding	Partially Achieved	Outstanding	Partially Achieved	Outstanding	Outstanding	Outstanding	Outstanding	Outstanding	Achieved	Outstanding
Writing	Partially Achieved	Outstanding	Partially Achieved	Achieved	Outstanding	Outstanding	Partially Achieved	Partially Achieved	Outstanding	Outstanding	Outstanding	Outstanding
Number	Achieved	Outstanding	Outstanding	Outstanding	Outstanding	Outstanding	Outstanding	Achieved	Outstanding	Outstanding	Outstanding	Outstanding
SSM	Outstanding	Outstanding	Outstanding	Partially Achieved	Outstanding	Outstanding	Outstanding	No Progress	Outstanding	Outstanding	Outstanding	Outstanding
PD	Outstanding	Outstanding	Outstanding	Outstanding	Outstanding	Outstanding	Outstanding	Outstanding	Outstanding	Outstanding	Outstanding	Outstanding
PSED	Outstanding	Outstanding	Outstanding	Achieved	Achieved	Outstanding	Outstanding	Outstanding	Outstanding	Outstanding	Outstanding	Outstanding
SEMH	Outstanding	Outstanding	Outstanding	Outstanding	Outstanding	Outstanding	Outstanding	Outstanding	Outstanding	Achieved	Outstanding	Outstanding

Notes	Key
• 12 Pupils	Outstanding progress: >110% of predicted progress Expected progress: 90-100% of predicted progress Less than expected progress: 40-90% of predicted progress Concerning progress: Less than 40% of predicted progress No Data

## J Class Spring Progress Review

	Α	В	С	D	E	F	G
Communication	Outstanding	Outstanding	Outstanding	No Progress	Outstanding	No Progress	Outstanding
Reading	Outstanding	Partially Achieved	No Progress	No Progress	Achieved	Partially Achieved	Outstanding
Writing	Outstanding	Outstanding	Outstanding	Partially Achieved	Outstanding	Outstanding	Outstanding
Number	Outstanding	Partially Achieved	Achieved	Achieved	Outstanding	Achieved	Outstanding
SSM	Achieved	Partially Achieved	Outstanding	Outstanding	Outstanding	Outstanding	Outstanding
PD	Partially Achieved	Partially Achieved	Achieved	Partially Achieved	No Progress	Outstanding	Outstanding
PSED	Achieved	Outstanding	No Progress	Partially Achieved	Outstanding	Partially Achieved	Outstanding
SEMH	Achieved	Outstanding	Achieved	Outstanding	Outstanding	No Progress	Partially Achieved

Notes	Key
7 Pupils	Outstanding progress: >110% of predicted progress Expected progress: 90-100% of predicted progress Less than expected progress: 40-90% of predicted progress Concerning progress: Less than 40% of predicted progress No Data

## K Class Spring Progress Review

	А	В	С	D	E	F	G	н	I	J
Communication	Outstanding	Outstanding	Outstanding	Outstanding	Outstanding	No Progress	Outstanding	Achieved		Outstanding
Reading	Outstanding	Achieved	Outstanding	Achieved	Outstanding	No Progress	Outstanding	Outstanding		Achieved
Writing	Outstanding	No Progress	Outstanding	Outstanding	Outstanding	No Progress	Outstanding	Outstanding		Outstanding
Number	Outstanding	Achieved	Outstanding	Outstanding	Outstanding	No Progress	Outstanding	Achieved		Partially Achieved
SSM	Outstanding	Outstanding	Outstanding	Outstanding	Outstanding	No Progress	Outstanding	Partially Achieved		Achieved
PD	Outstanding	Outstanding	Outstanding	Achieved	Partially Achieved	No Progress	Achieved	Outstanding		Outstanding
PSED	Achieved	Outstanding	Outstanding	Outstanding	Outstanding	No Progress	Outstanding	Outstanding		Outstanding
SEMH	Partially Achieved	Outstanding	No Progress	Outstanding	Outstanding	No Progress	Outstanding	Achieved		Outstanding

Notes	Key
10 Pupils	Outstanding progress: >110% of predicted progress Expected progress: 90-100% of predicted progress Less than expected progress: 40-90% of predicted progress Concerning progress: Less than 40% of predicted progress No Data

## L Class Spring Progress Review

	А	В	С	D	E	F	G	н
Communication	Achieved	Outstanding	Outstanding	Achieved	Achieved	Partially Achieved	Outstanding	Outstanding
Reading	Outstanding	Outstanding	Outstanding	Outstanding	Outstanding	Achieved	Outstanding	Achieved
Writing	Outstanding	Outstanding	Outstanding	Outstanding	Outstanding	Partially Achieved	Outstanding	Outstanding
Number	Achieved	Outstanding	Outstanding	Outstanding	Outstanding	Outstanding	Outstanding	No Progress
SSM	Outstanding	Outstanding	Outstanding	Outstanding	Outstanding	Partially Achieved	Outstanding	No Progress
PD	Achieved	Outstanding	Outstanding	Outstanding	Outstanding	Partially Achieved	Outstanding	Outstanding
PSED	Outstanding	Outstanding	Outstanding	Outstanding	Achieved	Partially Achieved	Achieved	Outstanding
SEMH	Outstanding	Partially Achieved	Outstanding	Outstanding	Outstanding	Outstanding	Outstanding	Outstanding

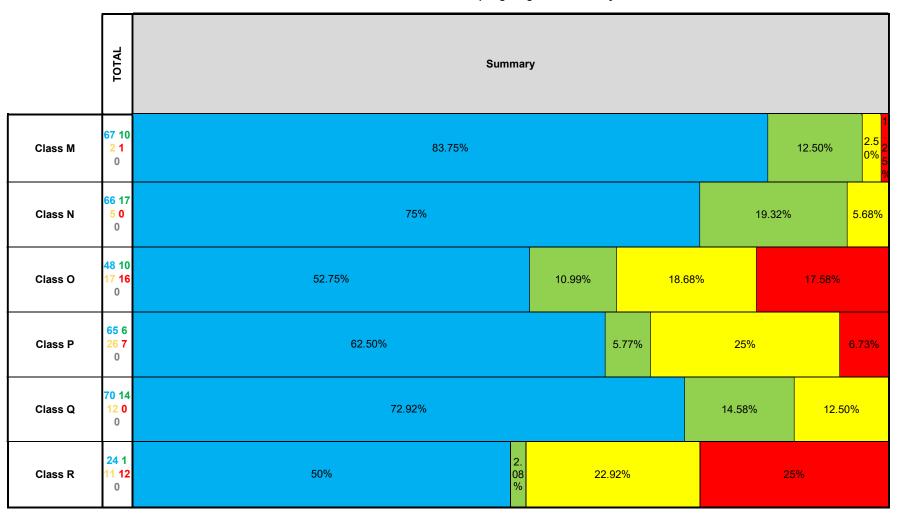
Notes	Key
8 Pupils	Outstanding progress: >110% of predicted progress Expected progress: 90-100% of predicted progress Less than expected progress: 40-90% of predicted progress Concerning progress: Less than 40% of predicted progress No Data

## Gemstones Spring Progress Review: By Subject

	TOTAL	Summary							
Social Communication	48 8 5 4 0	73.85%		12.31%	7.	69%	6.15%		
Reading	44 6 12 3 0	67.69%	%	18	3.46%		4.62%		
Writing	47 5 10 3 0	72.31%	7.69%	6	15.389	%	4.62%		
Number	36 11 14 4 0	55.38%	16.92%			21.549	<b>%</b>		6.15%
SSM	35 8 13 9 0	53.85%	20%			13.85%			
PD	51 5 5 4 0	78.46%		7.69%		7.	69%	6.15%	
PSED	37 10 11 7 0	56.92%		16.92%		10	.77%		
SEMH	47 7 7 4 0	72.31%	10.77%		10.7	7%	6.15%		

Notes	Key
65 Pupils	Outstanding progress: Target exceeded Expected progress: Target achieved Less than expected progress: Target partially achieved No progress: Concerning rate of progress No Data

#### Gemstones Spring Progress Review: By Class



Notes	Key

•	65 Pupils	
		Outstanding progress: Target exceeded
		Expected progress: Target achieved
		Less than expected progress: Target partially achieved
		No progress: Concerning rate of progress
		No Data

## M Class Spring Progress Review

	А	В	С	D	E	F	G	Н	I	J
Communication	Achieved	Outstanding	Achieved	Outstanding	Outstanding	Outstanding	Outstanding	Outstanding	Outstanding	Outstanding
Reading	Outstanding	Outstanding	Achieved	Outstanding	Outstanding	Outstanding	Outstanding	Outstanding	Outstanding	Outstanding
Writing	Outstanding	Outstanding	Outstanding	Outstanding	Outstanding	Outstanding	Outstanding	Outstanding	Outstanding	Outstanding
Number	Achieved	Outstanding	Outstanding	Outstanding	Outstanding	Outstanding	Outstanding	Outstanding	Outstanding	Outstanding
SSM	Outstanding	Achieved	Outstanding	Outstanding	Outstanding	Outstanding	Outstanding	Outstanding	Outstanding	Outstanding
PD	Partially Achieved	Outstanding	No Progress	Outstanding	Outstanding	Outstanding	Outstanding	Outstanding	Outstanding	Outstanding
PSED	Achieved	Achieved	Achieved	Achieved	Partially Achieved	Outstanding	Outstanding	Outstanding	Outstanding	Outstanding
SEMH	Achieved	Outstanding	Outstanding	Outstanding	Outstanding	Outstanding	Outstanding	Outstanding	Outstanding	Outstanding

Notes	Key
• 10 Pupils	Outstanding progress: >110% of predicted progress Expected progress: 90-100% of predicted progress Less than expected progress: 40-90% of predicted progress Concerning progress: Less than 40% of predicted progress No Data

## N Class Spring Progress Review

	Α	В	С	D	E	F	G	н	I	J	к
Communication	Outstanding	Outstanding	Outstanding	Outstanding	Outstanding	Outstanding	Outstanding	Outstanding	Outstanding	Outstanding	Outstanding
Reading	Outstanding	Outstanding	Outstanding	Outstanding	Outstanding	Outstanding	Outstanding	Outstanding	Outstanding	Achieved	Outstanding
Writing	Outstanding	Outstanding	Outstanding	Outstanding	Outstanding	Outstanding	Outstanding	Outstanding	Outstanding	Outstanding	Partially Achieved
Number	Achieved	Outstanding	Outstanding	Partially Achieved	Outstanding	Outstanding	Achieved	Outstanding	Achieved	Achieved	Achieved
SSM	Outstanding	Outstanding	Outstanding	Outstanding	Outstanding	Outstanding	Achieved	Outstanding	Achieved	Outstanding	Partially Achieved
PD	Outstanding	Outstanding	Achieved	Achieved	Outstanding	Outstanding	Outstanding	Outstanding	Outstanding	Outstanding	Outstanding
PSED	Outstanding	Outstanding	Achieved	Outstanding	Outstanding	Achieved	Achieved	Achieved	Outstanding	Outstanding	Outstanding
SEMH	Partially Achieved	Outstanding	Achieved	Achieved	Partially Achieved	Outstanding	Outstanding	Outstanding	Achieved	Outstanding	Outstanding

Notes	Key
• 11 Pupils	Outstanding progress: >110% of predicted progress Expected progress: 90-100% of predicted progress Less than expected progress: 40-90% of predicted progress Concerning progress: Less than 40% of predicted progress No Data

## O Class Spring Progress Review

	Α	В	С	D	E	F	G	н	ı	J	к	L	М
Communication	Outstanding	Partially Achieved	Achieved	Outstanding	No Progress	Outstanding	Outstanding	Outstanding	No Progress	Outstanding	Achieved	Achieved	Outstanding
Reading	Outstanding	Achieved	Partially Achieved	Outstanding	No Progress	Outstanding	Partially Achieved	Achieved	No Progress	Outstanding	Partially Achieved	Partially Achieved	Outstanding
Writing	Outstanding	Outstanding	Outstanding	Outstanding	No Progress	Achieved	Achieved	Outstanding	Partially Achieved	Outstanding	Outstanding	Outstanding	Outstanding
Number	Outstanding	Outstanding	Partially Achieved	Partially Achieved	No Progress	Partially Achieved	Outstanding	Outstanding	Partially Achieved	Outstanding	Achieved	Achieved	Outstanding
SSM	Achieved	Partially Achieved	Partially Achieved	No Progress	No Progress	Outstanding	Partially Achieved	Partially Achieved	Outstanding	Outstanding	No Progress	No Progress	Outstanding
PD	Achieved	Outstanding	Outstanding	Outstanding	No Progress	Outstanding	No Progress	Outstanding	Outstanding	Outstanding	Outstanding	Outstanding	Outstanding
PSED	No Progress	Outstanding	Partially Achieved	Outstanding	No Progress	Outstanding	Partially Achieved	Outstanding	Outstanding	Partially Achieved	No Progress	No Progress	Partially Achieved
SEMH	Outstanding	No Progress	Outstanding	Partially Achieved	No Progress	Outstanding	Partially Achieved	Partially Achieved	Outstanding	Outstanding	Outstanding	Achieved	Outstanding

Notes	Key
• 13 Pupils	Outstanding progress: >110% of predicted progress Expected progress: 90-100% of predicted progress Less than expected progress: 40-90% of predicted progress Concerning progress: Less than 40% of predicted progress No Data

## P Class Spring Progress Review

	А	В	С	D	E	F	G	н	1	J	К	L	М
Communication	Outstanding	Achieved	Outstanding	Outstanding	Partially Achieved	No Progress	Outstanding	Outstanding	Outstanding	Outstanding	Outstanding	Outstanding	No Progress
Reading	Outstanding	Outstanding	Outstanding	Outstanding	Achieved	Partially Achieved	Partially Achieved	Outstanding	Partially Achieved	Outstanding	Partially Achieved	Outstanding	Achieved
Writing	Partially Achieved	Outstanding	Outstanding	Outstanding	Outstanding	Outstanding	Partially Achieved	Outstanding	Outstanding	Outstanding	Outstanding	Partially Achieved	Partially Achieved
Number	Partially Achieved	Partially Achieved	Outstanding	Outstanding	Partially Achieved	Outstanding	Partially Achieved	Outstanding	Partially Achieved	Outstanding	Outstanding	Partially Achieved	Partially Achieved
SSM	Partially Achieved	Partially Achieved	Outstanding	Outstanding	No Progress	Outstanding	Outstanding	Outstanding	Outstanding	Outstanding	No Progress	Partially Achieved	Partially Achieved
PD	Partially Achieved	Outstanding	Achieved	Outstanding	Achieved	Outstanding	Outstanding	Partially Achieved	Outstanding	Outstanding	Outstanding	Outstanding	No Progress
PSED	Outstanding	Partially Achieved	Outstanding	Outstanding	Outstanding	Partially Achieved	Outstanding	Outstanding	Outstanding	Outstanding	Partially Achieved	Outstanding	No Progress
SEMH	Achieved	Outstanding	Outstanding	Outstanding	Outstanding	Outstanding	No Progress	Outstanding	Outstanding	Outstanding	Outstanding	Outstanding	Partially Achieved

Notes	Key
13 Pupils	Outstanding progress: >110% of predicted progress Expected progress: 90-100% of predicted progress Less than expected progress: 40-90% of predicted progress Concerning progress: Less than 40% of predicted progress No Data

## **Q Class Spring Progress Review**

	Α	В	С	D	E	F	G	н	I	J	К
Communication	Outstanding	Outstanding	Outstanding	Outstanding	Outstanding	Achieved	Outstanding	Outstanding	Outstanding	Partially Achieved	Outstanding
Reading	Outstanding	Outstanding	Outstanding	Outstanding	Outstanding	Outstanding	Partially Achieved	Outstanding	Outstanding	Partially Achieved	Outstanding
Writing	Outstanding	Outstanding	Outstanding	Outstanding	Achieved	Achieved	Partially Achieved	Outstanding	Outstanding	Partially Achieved	Outstanding
Number	Outstanding	Outstanding	Outstanding	Outstanding	Outstanding	Outstanding	Outstanding	Outstanding	Achieved	Achieved	Achieved
SSM	Achieved	Achieved	Outstanding	Outstanding	Outstanding	Achieved	Outstanding	Outstanding	Outstanding	Partially Achieved	Partially Achieved
PD	Outstanding	Outstanding	Partially Achieved	Outstanding	Outstanding	Outstanding	Outstanding	Outstanding	Outstanding	Outstanding	Outstanding
PSED	Outstanding	Outstanding	Partially Achieved	Outstanding	Outstanding	Outstanding	Outstanding	Outstanding	Partially Achieved	Achieved	Outstanding
SEMH	Outstanding	Outstanding	Outstanding	Outstanding	Outstanding	Outstanding	Outstanding	Outstanding	Outstanding	Outstanding	Achieved

Notes	Key
• 11 Pupils	Outstanding progress: >110% of predicted progress Expected progress: 90-100% of predicted progress Less than expected progress: 40-90% of predicted progress Concerning progress: Less than 40% of predicted progress No Data

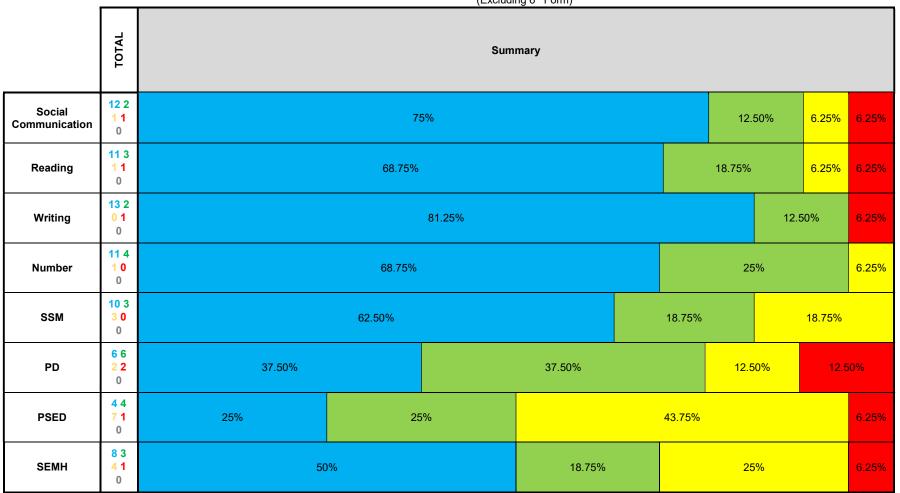
## R Class Spring Progress Review

	Α	В	С	D	E	F	
Communication	Outstanding	Partially Achieved	Outstanding	Outstanding	Partially Achieved	Outstanding	
Reading	Partially Achieved	Outstanding	No Progress	Partially Achieved	Outstanding	Outstanding	
Writing	Outstanding	Partially Achieved	No Progress	No Progress	Partially Achieved	Outstanding	
Number	No Progress	No Progress	Outstanding	Outstanding	Partially Achieved	No Progress	
SSM	No Progress	Achieved	Outstanding	No Progress	Partially Achieved	No Progress	
PD	Outstanding	Partially Achieved	Outstanding	Outstanding	Outstanding	Outstanding	
PSED	Partially Achieved	Outstanding	No Progress	No Progress	Outstanding	Outstanding	
SEMH	Outstanding	No Progress	Outstanding	Partially Achieved	Outstanding	Outstanding	

Notes	Key
6 Pupils	Outstanding progress: >110% of predicted progress Expected progress: 90-100% of predicted progress Less than expected progress: 40-90% of predicted progress Concerning progress: Less than 40% of predicted progress No Data

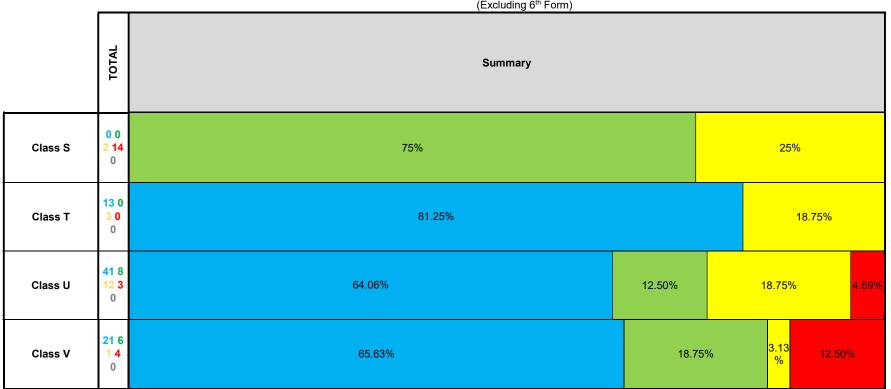
## Treetops Spring Progress Review: By Subject

(Excluding 6<sup>th</sup> Form)



Notes	Key
16 Pupils combined curriculum <u>only</u>	Outstanding progress: Target exceeded Expected progress: Target achieved Less than expected progress: Target partially achieved No progress: Concerning rate of progress No Data

# Treetops Spring Progress Review: By Class (Excluding 6th Form)



Notes	Key
16 Pupils combined curriculum <u>only</u>	Outstanding progress: Target exceeded Expected progress: Target achieved Less than expected progress: Target partially achieved No progress: Concerning rate of progress No Data

## Treetops Spring Progress Review: 6th Form Curriculum



Notes	Key
11 Pupils 6 <sup>th</sup> Form Curriculum <u>only</u>	Outstanding progress: Target exceeded Expected progress: Target achieved Less than expected progress: Target partially achieved No progress: Concerning rate of progress No Data

## S Class Spring Progress Review

(Combined Curriculum Only)

	Α	В
Communication	Partially Achieved	Achieved
Reading	Partially Achieved	Achieved
Writing	Achieved	Achieved
Number	Achieved	Achieved
SSM	Achieved	Achieved
PD	Partially Achieved	Achieved
PSED	Achieved	Achieved
SEMH	Partially Achieved	Achieved

Notes	Key
<ul> <li>2 pupils</li> <li>Combined curriculum only</li> </ul>	Outstanding progress: >110% of predicted progress Expected progress: 90-100% of predicted progress Less than expected progress: 40-90% of predicted progress Concerning progress: Less than 40% of predicted progress No Data

## S Class Spring Progress Review (6th Form Curriculum Only)

	С	D	E	F	G	н
Life Skills	Life Skills Partially Achieved		Achieved	Achieved	Achieved	Partially Achieved
Health and Wellbeing	Partially Achieved	Achieved	Achieved	Achieved Achieved		Achieved
Citizenship	Achieved	achieved Achieved		Partially Achieved	Achieved	Achieved
Work-Related Learning	Achieved	Achieved	Partially Achieved	Partially Achieved	Achieved	Achieved
Enrichment	Achieved	Achieved	Achieved	Achieved	Achieved	Partially Achieved

Notes	Key
6 pupils     6th form curriculum only	Outstanding progress: >110% of predicted progress Expected progress: 90-100% of predicted progress Less than expected progress: 40-90% of predicted progress Concerning progress: Less than 40% of predicted progress No Data

## T Class Spring Progress Review

(Combined Curriculum Only)

	Α	В
Communication	Outstanding	Outstanding
Reading	Outstanding	Outstanding
Writing	Outstanding	Outstanding
Number	Outstanding	Outstanding
SSM	Outstanding	Partially Achieved
PD	Outstanding	Outstanding
PSED	Outstanding	Partially Achieved
SEMH	Partially Achieved	Outstanding

Notes	Key
2 pupils     Combined curriculum only	Outstanding progress: >110% of predicted progress Expected progress: 90-100% of predicted progress Less than expected progress: 40-90% of predicted progress Concerning progress: Less than 40% of predicted progress No Data

## T Class Spring Progress Review (6th Form Curriculum Only)

	Α	В	С	D	E
Life Skills	Outstanding	Achieved	Outstanding	Outstanding	Outstanding
Health and Wellbeing	Achieved	Partially Achieved	Achieved	Achieved	Partially Achieved
Citizenship	Outstanding	Outstanding	Outstanding	Outstanding	Outstanding
Work-Related Learning	Partially Achieved	Partially Achieved	΄ Ι Δ		Achieved
Enrichment	Partially Achieved	No Progress	Achieved	Partially Achieved	Partially Achieved

Notes	Key
5 pupils     6 <sup>th</sup> form curriculum only	Outstanding progress: >110% of predicted progress Expected progress: 90-100% of predicted progress Less than expected progress: 40-90% of predicted progress Concerning progress: Less than 40% of predicted progress No Data

## **U Class Spring Progress Review**

	Α	В	С	D	E	F	G	н
Communication	Achieved	Outstanding	Outstanding	Outstanding	Outstanding	Outstanding	Outstanding	Outstanding
Reading	Outstanding	Outstanding	Outstanding	Outstanding	Outstanding	Outstanding	Outstanding	Achieved
Writing	Outstanding	Outstanding	Outstanding	Outstanding	Outstanding	Outstanding	Outstanding	Outstanding
Number	Achieved	Outstanding	Outstanding	Achieved	Outstanding	Partially Achieved	Outstanding	Outstanding
SSM	Partially Achieved	Outstanding	Outstanding	Partially Achieved	Outstanding	Outstanding	Outstanding	Outstanding
PD	Partially Achieved	Achieved	Achieved	Partially Achieved	Outstanding	Achieved	Outstanding	No Progress
PSED	Partially Achieved	Partially Achieved	Partially Achieved	Partially Achieved	No Progress	Partially Achieved	Outstanding	Partially Achieved
SEMH	Outstanding	Outstanding	No Progress	Outstanding	Outstanding	Achieved	Outstanding	Partially Achieved

Notes	Key
8 pupils     Combined curriculum only	Outstanding progress: >110% of predicted progress Expected progress: 90-100% of predicted progress Less than expected progress: 40-90% of predicted progress Concerning progress: Less than 40% of predicted progress No Data

## V Class Spring Progress Review

	Α	В	С	D
Communication	No Progress	Outstanding	Outstanding	Outstanding
Reading	No Progress	Achieved	Outstanding	Outstanding
Writing	No Progress	Outstanding	Outstanding	Outstanding
Number	Outstanding	Outstanding	Outstanding	Outstanding
SSM	Achieved	Outstanding	Outstanding	Outstanding
PD	Achieved	Outstanding	Outstanding	No Progress
PSED	Achieved	Achieved	Outstanding	Outstanding
SEMH	Achieved	Partially Achieved	Outstanding	Outstanding

Notes	Key
<ul> <li>4 pupils</li> <li>Combined curriculum only</li> </ul>	Outstanding progress: >110% of predicted progress Expected progress: 90-100% of predicted progress Less than expected progress: 40-90% of predicted progress Concerning progress: Less than 40% of predicted progress No Data

#### **Woodland Spring Progress Review: Overall**

Below is a summary of the overall progress seen in Woodland Department, and the overall progress seen in each class. Due to the development style of our PMLD learners, we do not expect to see advances in every area of the curriculum every year. Progress is often concentrated in one area, for example, when a child begins to walk their speech does not develop at such a rate while this skill is being mastered. Therefore, the overall picture of a child's development across a year is our primary focus. The class and subject reviews on page 36 and 37 should be considered with respect to the overall progress score.

	Class W	Class X	Class Y	Class Z	Class AA	TOTAL	Summary									
Overall	2 2 0 0 1	1 4 1 1 0	4 1 0 0 2	4 1 0 1 1	4 0 2 0 0	15 8 3 2 4	53.57%	28.57%	10.71%	7.14%						

	Overall		Summary											
Class W	2 2 0 0 1		50%	50%										
Class X	1 4 1 1 0	14.29%	57.14%		14.29%	6	14.29%							
Class Y	4 1 0 0 2		80%		20%									
Class Z	4 1 0 1 1		66.67%		16.67%	16.67%								
Class AA	4 0 2 0 0		66.67%		33.33%									

	Notes	Key
•	The no data shown above represents children who are new to the school have been baselined this academic year or have not yet had	More than 10% progress = New skills and developmental
	an annual review this year.	milestones progress
•	All of the above data has been updated at the pupil's last annual review.	7-10% progress = Indicates emergence of new skill
	·	2-6% progress = Consolidation of existing learning
		Less than 2% progress = Concerning rate of progress
		No Data

## **Class W Spring Progress Review**

A	В	С	D	E	Key
					More than 10% progress = New skills and developmental milestones
					progress
					7-10% progress = Indicates emergence of new skill
					2-6% progress = Consolidation of existing learning
					Less than 2% progress = Concerning rate of progress
					No Data
74.19% Mo 3.23% 9.68%	re than 10% progre 7-10% progress 2-6% progress		80% More than 10% 0% 7-10% pro 20% 2-6% pro	% progress gress gress	
	Currice 74.19% Mo 3.23% 9.68%	Curriculum Areas Only 74.19% More than 10% progres 3.23% 7-10% progress 9.68% 2-6% progress	Class Summary  Curriculum Areas Only 74.19% More than 10% progress 3.23% 7-10% progress	Class Summary  Curriculum Areas Only 74.19% More than 10% progress 3.23% 7-10% progress 9.68% 2-6% progress 20% 2-6% progress 20% 2-6% progress	Class Summary  Curriculum Areas Only 74.19% More than 10% progress 3.23% 7-10% progress 9.68% 2-6% progress 20% 2-6% progress 20% 2-6% progress 20% 2-6% progress

- The 'overall' column above indicates the teacher's assessment of the overall progress seen over one year.

  The progress assessments have been made at the child's latest annual review in comparison to their previous annual review results.

## **Class X Spring Progress Review**

	Α	В	С	D	E	F	G	Key
Communication								
Cognitive								More than 10% progress = New skills
Towards Self-Help								and developmental milestones progress 7-10% progress = Indicates emergence
Towards Self Advocacy								of new skill  2-6% progress = Consolidation of
Gross Motor								existing learning
Fine Motor								Less than 2% progress = Concerning rate of progress
ECT								No Data
Overall								
		Curriculum Area 3.16% More than 10 15.79% 7-10% p 10.53% 2-6% pr 0.53% Less than 2	0% progress rogress		66.67% Mo 33.33% 0%	re than 10% progres 7-10% progress 2-6% progress than 2% progress		

- The 'overall' column above indicates the teacher's assessment of the overall progress seen over one year.

  The progress assessments have been made at the child's latest annual review in comparison to their previous annual review results.

## **Class Y Spring Progress Review**

	Α	В	С	D	E	F	G	Key
Communication								
Cognitive								More than 10% progress = New skills and developmental milestones
Towards Self-Help								progress
Towards Self Advocacy								7-10% progress = Indicates emergence of new skill
Gross Motor								2-6% progress = Consolidation of existing learning
Fine Motor								Less than 2% progress = Concerning rate of progress
ECT								No Data
Overall								
				Class Summary				
	Curriculum Areas OnlyOverall Only96.43% More than 10% progress100% More than 10% progress							
	3.57% 7-10% progress 0% 7-10% progress 0% 2-6% progress 0% 2-6% progress							
		0% Less than 2%						

- The 'overall' column above indicates the teacher's assessment of the overall progress seen over one year.

  The progress assessments have been made at the child's latest annual review in comparison to their previous annual review results.

## **Class Z Spring Progress Review**

	Α	В	С	D	E	F	G	Key
Communication								
Cognitive								More than 10% progress = New skills
Towards Self-Help								and developmental milestones progress
Towards Self Advocacy								7-10% progress = Indicates emergence of new skill
Gross Motor								2-6% progress = Consolidation of existing learning
Fine Motor								Less than 2% progress = Concerning rate of progress
ECT								No Data
Overall								
				Class Summary				
		Curriculum Area 55% More than 10% 15% 7-10% pro	6 progress ogress		66.67% Mo 33.33%	verall Only re than 10% progre 5 7-10% progress		
		20% 2-6% pro 10% Less than 2%			0% 2-6% progress 0% Less than 2% progress			

- The 'overall' column above indicates the teacher's assessment of the overall progress seen over one year.

  The progress assessments have been made at the child's latest annual review in comparison to their previous annual review results.

## Class AA Spring Progress Review

_	Α	В	С	D	E	F	Key
Communication							
Cognitive							More than 10% progress = New skills and developmental milestones
Towards Self-Help							progress
Towards Self Advocacy							7-10% progress = Indicates emergence of new skill
Gross Motor							2-6% progress = Consolidation of existing learning
Fine Motor							Less than 2% progress = Concerning rate of progress
ECT							No Data
Overall							
	30.77% 17 38	Irriculum Areas Or 6 More than 10% pr 7.95% 7-10% progres 8.46% 2-6% progres	rogress ess ss	85	Overall Only 6 More than 10% progres 5.71% 7-10% progres 0% 2-6% progress	ess	
	12.82	% Less than 2% pro	ogress	0%	Less than 2% prog		

- The 'overall' column above indicates the teacher's assessment of the overall progress seen over one year.

  The progress assessments have been made at the child's latest annual review in comparison to their previous annual review results.

## Pupil Premium vs Non Pupil Premium Spring Progress Review

(Excluding Woodland & 6th Form)

	Number of Pupils	Summary					
Communication and Interaction (Pupil Premium)	26 5 <b>1 2</b> 1	76.47%		14	.71%	2.9 4%	5.88%
Communication and Interaction (Non Pupil Premium)	101 14 10 8	75.94%	10.53%	<b>%</b> 7.	52%	6.02%	
<b>Reading</b> (Pupil Premium)	<b>25 6 2 1</b> 1	73.53%		17.6	5%	5.8	8% 2.9
<b>Reading</b> (Non Pupil Premium)	91 14 19 9 0	68.42%	10.53%				6.77%
<b>Writing</b> (Pupil Premium)	27 1 4 <b>2</b> 1	79.41%		2.9 4%	11.76	6%	5.88%

<b>Writing</b> (Non Pupil Premium)	91 9 18 <b>15</b> 0	68.42%		6.77%	13.53%	11.28%
<b>Number</b> (Pupil Premium)	24 4 5 <b>1</b> 1	70.59%		11.7	6%	14.71% 2.9
<b>Number</b> (Non Pupil Premium)	81 23 19 10 0	60.90%	17.2	29%	14.2	9% 7.52%
Shape Space & Measure (Pupil Premium)	24 2 5 3 1	70.59%		5.88%	14.71%	8.82%
Shape Space & Measure (Non Pupil Premium)	92 13 17 11 0	69.17%		9.77%	12.7	8.27%
Physical Development (Pupil Premium)	25 3 2 <b>4</b> 1	73.53%		8	5.82%	8% 11.76%
Physical Development (Non Pupil Premium)	101 13 14 5 0	75.94%			9.77%	10.53% 3.76

Personal and Social Development (Pupil Premium)	24 4 3 3 1	70.59%		11.76	%	8.82%	8.82%
Personal and Social Development (Non Pupil Premium)	83 19 21 10 0	62.41%	14.2	14.29%		15.79%	
Social, Emotional and Mental health (Pupil Premium)	25 2 3 4 1	73.53%		5.88	% 8.8	82%	11.76%
(i apii i icililalii)							

	Notes
•	Pupil premium eligible 34
_	Non pupil promium 122

## Male vs Female Spring Progress Review

(Excluding Woodland & 6th Form)

	Number of Pupils	Summary							
Communication and Interaction (Male)	84 13 7 7 1	75.68%		11.7	1%	6.31%	6.31%		
Communication and Interaction (Female)	43 6 4 3 0	76.79		10.	71%	7.14%	5.369		
Reading (Male)	80 11 15 <b>5</b> 1	72.07%	9.9	.91% 13		91% 13		51%	4.50
<b>Reading</b> (Female)	36 9 6 5 0	64.29%	16.7%		10.71%		8.93%		
<b>Writing</b> (Male)	77 8 16 10 1	69.37%	7.21%	1	14.41%		14.41%		9.01%
<b>Writing</b> (Female)	41 2 6 7 0	73.21%	3.57	10.	71%	12	.50%		

Number (Male)	7 20 18 3 1	63.06%	18.02	2%	16.2	2.70%
Number (Female)	<b>35 7 6 8</b> 0	62.50%	12.50%	10.7	1%	14.29%
Shape Space & Measure (Male)	<b>74 11 16 10</b>	66.67%	9.91%		14.41%	9.01%
Shape Space & Measure (Female)	<b>42 4 6 4</b> 0	75%		7.14%	10.71%	7.14%
Physical Development (Male)	87 11 9 4 1	78.38%			9.91%	8.11% 3.60%
Physical Development (Female)	39 5 <b>7 5</b> 0	69.64%	8.	93%	12.50%	8.93%
Personal and Social Development (Male)	7 19 14 8 1	63.06%	17.12	%	12.61%	7.21%

Social, Emotional and Mental health (Male)	80 12 13 6 1	72.07%	10.81%	11.71%	5.41%
Social, Emotional and Mental health (Female)	<b>43 4 5 4</b> 0	76.79%	7.14%	8.93%	7.14%

		Notes	
• 56 • 11	Female Pupils 1 Male Pupils		
	·		

## Ethnicity Spring Progress Review: Pakistani, White British, Other

(Excluding Woodland & 6th Form)

	Number of Pupils	Summary									
Communication and Interaction (Pakistani)	29 12 2 <b>2</b> 0	64.44%	26.67%				.44 % 4.44 %				
Communication and Interaction (White British)	62 5 6 5 1	79.49%		6.4	1%	7.69%	6.41%				
Communication and Interaction (Other)	36 2 <mark>3 3</mark> 0	81.82%			1.55 %	6.82%	6.82%				
Reading (Pakistani)	32 6 6 1 0	71.11%	13	.33%		13.33	2. % 2 %				
Reading (White British)	54 10 9 5 1	69.23%	12.82	12.82%		12.82%		12.82%		.54%	6.41%
Reading (Other)	30 4 6 4 0	68.18%	9.09%	9.09% 13.6			9.09%				

Writing (Pakistani)	<b>29 4 6 6</b> 0	64.44%		8.89%	13.	33%	13.33%		
Writing (White British)	56 6 10 6 1	71.79%			7.69% 12.82%			7.69%	
Writing (Other)	33 0 6 5 0	75%				11.36%			
Number (Pakistani)	23 7 11 4 0	51.11%	15.56%		24.4	4%	8.89%		
Number (White British)	53 13 7 5 1	67.95%			16.67%	8.	97%	6.41%	
Number (Other)	29 7 6 <b>2</b> 0	65.91%		1	15.91% 13.64			4.55%	
Shape, Space & Measure (Pakistani)	27 5 9 4 0	60%	1	1.11%		20%		8.89%	

Shape, Space & Measure (White British)	<b>57 4 9 8</b> 1	73.08%	5	5.13%	11.54%	)	10.26%	, D
Shape, Space & Measure (Other)	<b>32 6 4 2</b> 0	72.73%		13.64	1%	9.099	% 4.5 %	.55 %
Physical Development (Pakistani)	<b>34 2 6 3</b> 0	75.56%		4.44	13.	.33%	6.67	7%
Physical Development (White British)	58 8 8 4 1	74.36%		10.20	5%	10.26%	6 5.1	13%
Physical Development (Other)	34 6 2 <b>2</b> 0	77.27%			13.64%	/ <sub>0</sub>		1.55 %
		·						
Personal and Social Development (Pakistani)	28 8 6 3 0	62.22%	17.78%	)	13	.33%	6.67	7%
Personal and Social Development (White British)	51 7 14 6 1	65.38%	8.97%		17.95%	)	7.69 <sup>4</sup>	)%

Personal and Social Development (Other)	28 8 4 4 0	63.64%	18.18%	9.	09%	9.09%
Social, Emotional and Mental health (Pakistani)	30 7 6 2 0	66.67%	15.56%		13.33%	4.44 %
Social, Emotional and Mental health (White British)	63 4 7 4 1	80.77%		5.13%	8.97%	5.13%
Social, Emotional and Mental health (Other)	30 5 5 4 0	68.18%	11.36%	11.3	6%	9.09%

- 45 Pakistani Pupils 78 White British Pupils 44 Other Pupils